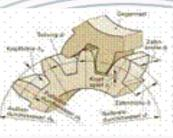
TURVO[®] Keep Life Moving~

TURVO INTERNATIONAL CO., LTD

Stock Code: 2233

Mr. LIU Hsin-Hung





28 December 2021

TURVO®

Company Profile

01

Company Overview
Product Application

Company Overview

Mr. LIU Chun- Chang

NT\$602,881 Thousands

NO.59, JING 2ND RD., WUCI DIST.,

Precision metal components for

TAICHUNG CITY 435, TAIWAN (R.O.C.)

21

1,819

Date of

on

December 29, 1987 Incorporati

Chairman:

Amount of Capital

Location

Main **Products**

Number of **Employees**

Headquarter : 315 **Construction of 2nd Plant** started on 2021.1.19 Dongguan Plant : 769 **Jiashan Plant**: 714 MSAT :

Total:

manufacture



Automotive Components



Electric Axle Drive

NISSA

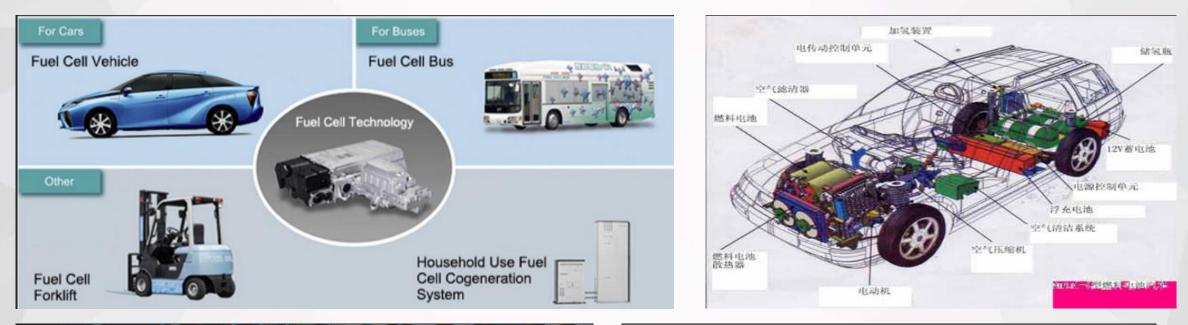
- Gasoline and Diesel Engine Direct-Injection Parts
- Fuel Oil Injection Pump Parts
- Transmissions Control
- Variable Cam Timing
- Fuel Cell
- Advanced Driver Assistance Systems



Tier-1 Suppliers



Hydrogen Fuel Cell







Bike Components



- Shock Absorbers
- Front Forks
- Hubs
- Seat Pillar Posts





End-customer Application



- Insulin Delivery System Products
 Insulin Injector Core Components
- Process and quality pursue 0 PPM performing rate.



smiths medical





Industry



- Global Industrial Automation Sensor
- Hydraulic control systems
- Requirements to meet high-precision quality and high-reliability (Products are tested in extreme conditions and harsh environments- Need to pass 2 million high temperature and high pressure reliability tests)



SANDVIK

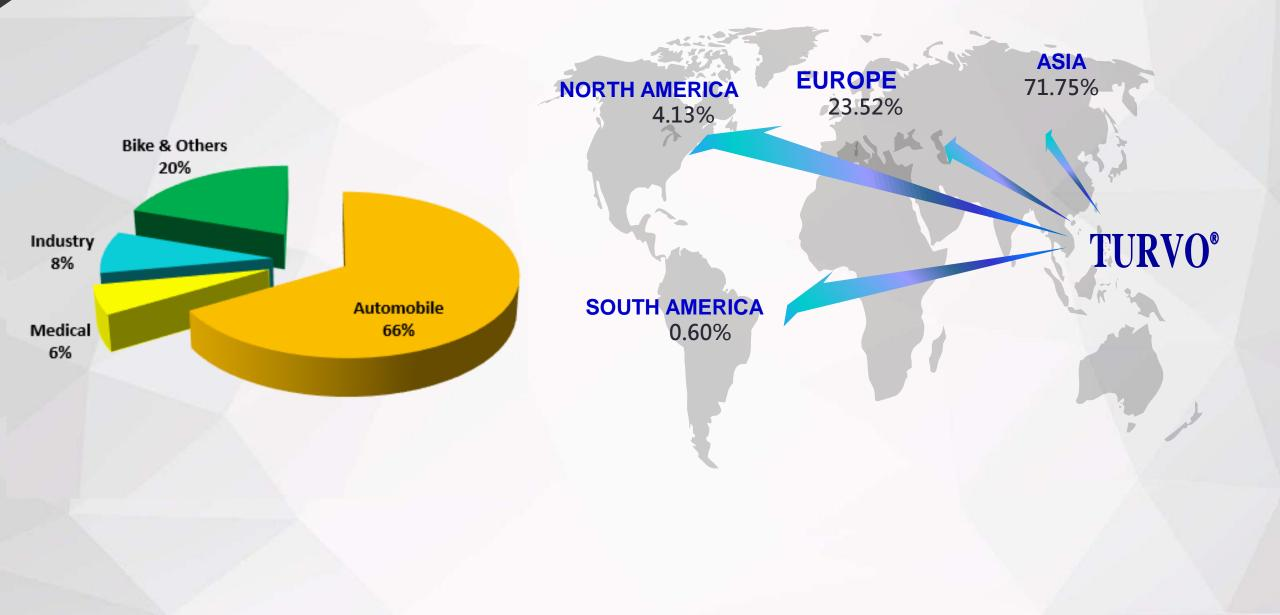


02

Operating Performance

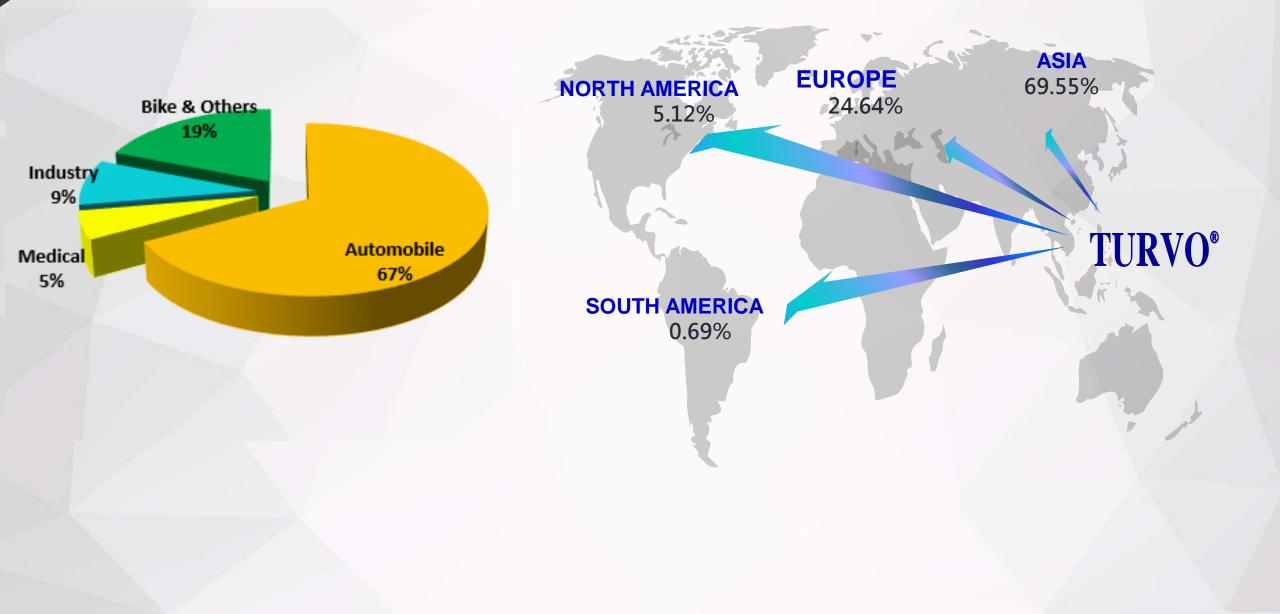
Sales Analysis
Operating Result
Business Development

2021.Q3 Business review- region



TURVO[®]

2021.Q1-Q3 Business review- region



TURVO[®]



Sales Revenue and Gross Margin

NTD Million; %



Sales

---Gross Margin

OpeSales Revenue and Gross Margin

NTD Million; %



Sales —Gross Margin

Enterprise Revenue and Profit

NTD Million

	2020 Q1	2020 Q2	2020 Q3	2020 Q4	2021 Q1	2021 Q2	2021 Q3
Revenue	561	535	694	749	787	879	868
Net Income	77	64	121	113	129	140	161
EPS	1.29	1.06	2.01	1.87	2.14	2.33	2.67

Stock dividend

NTD Million

	2016	2017	2018	2019	2020	
Net Income	342	396	424	305	375	
Equities	2,278	2,411	2,675	2,671	2,839	
ROE	15.29%	16.90%	16.69%	11.42%	13.62%	
EPS(NT\$)	6.94	8.05	7.05	5.07	6.23	
Cash Dividend (NT\$)	5.00	3.75	4.00	3.30	2.00	
Stock Dividend(NT\$)	-	2.25	-	-	1.75	
Total Dividend(NT\$)	5.00	6.00	4.00	3.30	3.75	
Dividend Pay-0ut(%)	72.05%	74.53%	56.78%	65.05%	60.18%	

Business Development

- New bicycle customers join and mass production of new products
- Industrial application automation product expansion
- Environmental protection and efficiency key components of gasoline and diesel continue to expand
- Advanced Driver Assisted Brake System (ADAS)
- Fuel cell parts products

Disclaimer

- This presentation includes certain statements that are forward-looking. The information obtained by the company is based on internal data and the overall external economic development status. All statements in this discussion, other than statements of historical facts, that address future activities and events or developments that TURVO expects are the reflect management's current outlook for future periods, including statements, regarding future financial performance are forward-looking statements.
- These forward-looking statements are based upon our current expectations, and our actual results may differ from predictive information, and the statements are subject but not limited to the impact of changes in markets, national and global economic conditions, and various policies, laws, and regulations.
- The information provided in this presentation reflects the company's views on the future and does not express, guarantee or imply correctness, completeness, or reliability. TURVO undertakes no obligation to update any forward-looking statement, whether as a result of new information, future events, or otherwise.

TURVO®

Turning to Become.

0